

GUIDE for abstract submission

Sign In
What is your e-mail address?
E-Mail Address:
Do you have an account with us? No, I have not registered on your site before. Yes, my password is
☐ Edit account after logon ☐ Remember me on this computer
Sign In To Account Forget your password? Send password to my e-mail
Click here if your e-mail address has changed since your last visit to our site.

FIRST STEP:

- Please insert your E-Mail Address
- Check: No, I have not registered on your site before.
- Click SIGN IN TO ACCOUNT

Existing User		
If you already have ar	account, click the button below.	
Already Registered?	Logon	
New User		
To set up your accoun	t fill in the form below	
NOTE: Your e-mail ad	dress serves as your login id.	
Fields indicated by a r	ed asterisk are required and must be completed in order to proceed	
E-Mail Address:*	katrin.lambacher@unibz.it ×	
Enter Password:*		
Confirm Password:*		
First Name:*		
Last Name:*		
Organization Name:*		
Address (Line 1):		
City:*		
Postal Code:*		
Country:*	Italy	
I Am Also:	○ Author ○ Co-Author ● Neither	

SECOND STEP:

- Please fill in the fields (password, first name, last name, etc.)
- Click on AUTHOR and after that on CREATE ACCOUNT

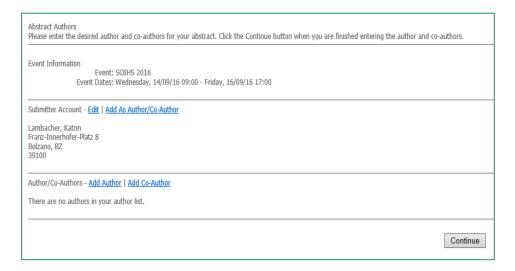
THE AUTHOR IS WHO <u>PRESENTS</u> THE ABSTRACT. THE **OTHERS** ARE **CO-AUTHORS.**

Now your account is created.



THIRD STEP:

- if you are the only author please click Add As Author/Co-Author
- if you want to modify your account please go on Edit



if you want to add a second/third co-author please click <u>Add Co-Author</u>

in this case a new page will open. Please fill in the fields (first name, second name, etc.) and click CREATE ACCOUNT

Create Account Page

New Co-Author

To set up your account fill in the form below NOTE: Your e-mail address serves as your login id. Fields indicated by a red asterisk are required and must be completed in order to proceed. First Name:* Last Name:* Organization Name:* Address (Line 1): City:* Postal Code:* Country:* Italy Create Account

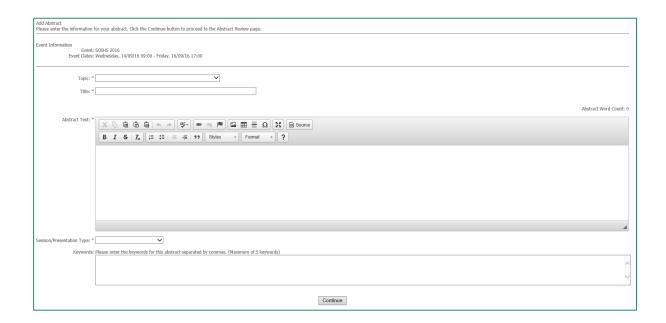


FOURT STEP:



- In case you wish so, you can chance again if you are author or co-author
- You can choose who will be the presenting author. Only **ONE** presenting author is allowed.
- Then click CONTINUE

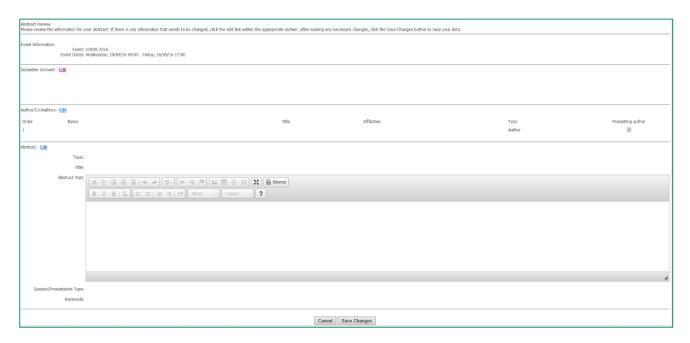
FIFT STEP:



- Select the Topic
- Insert the title of your abstract
- Insert the abstract (no more than 2000 characters)
- Select the Presentation Type
- Insert keywords, no more than 5 are allowed. Please separate them with a comma
- click CONTINUE



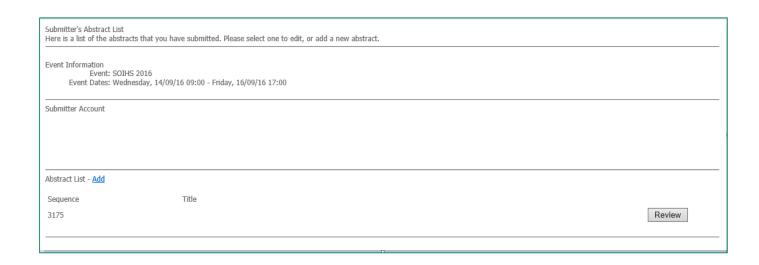
SIXT STEP:



- If you want to change your account click Submitter Account Edit.
- If you want to change author/co-author click Co-Autore Edit
- If you want to change your abstract click Abstract Edit
- If you want to leave the page click CANCEL
- If you want continue with the inserted modification click SAVE CHANGES

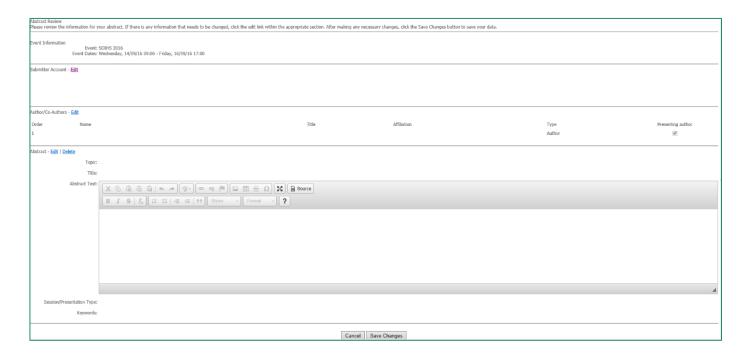
Once saved changes the abstract was submitted and you recived a confirmation e-mail. At the same time a new page opened where you can see your submitted abstracts. In case you want submit a second abstract click <u>Add</u>. We want to remind you, that each person can present only <u>TWO</u> abstracts as corresponding author.

• To reread or modify the abstract click REVIEW and a new page will open.





 In order to modify the abstract click <u>Abstract - Edit</u>. Once modified click SAVE CHANGES or CANCEL in case you want save your changes.



• In case you wish to eliminate the abstract click <u>Abstract - Delete</u>. The abstract is deleted any you can't find it any more in the list.

In case you have any problems, please contact Katrin Lambacher $+39\,0471\,011511$ during the office hours (9.00-12.00 and 14.30-16.30).